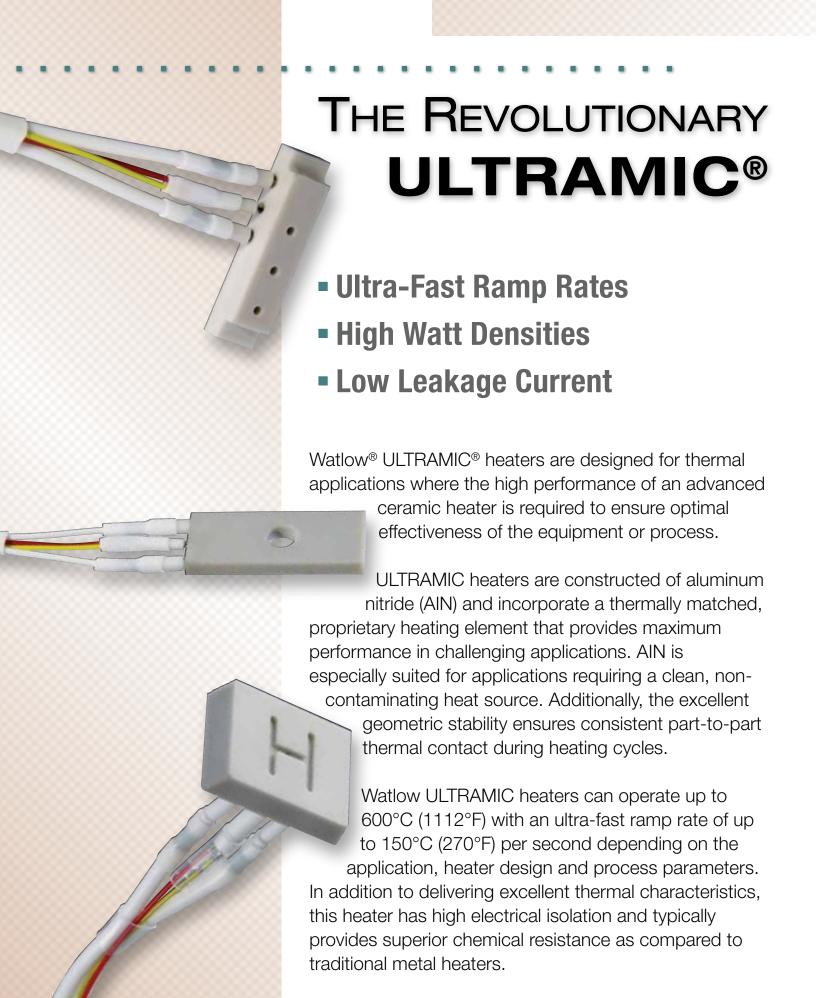
Watlow® ULTRAMIC® Advanced Ceramic Heaters







ADVANCED CERAMIC HEATER CONSTRUCTION

CONSTRUCTING A CERAMIC **HEATER**

ULTRAMIC ceramic heaters are manufactured using a proprietary. sintering process. During sintering, ceramic powders are heated at a high temperature in a controlled environment, which facilitates densification and grain growth. A uniform grain size is created with no open porosity to ensure high mechanical strength and optimal thermal conductivity.

The green AIN matrix is constructed of two parts. The heating element is deposited on one of the AIN parts. Then, the parts are sintered together, making them one homogeneous assembly. The high thermal conductivity of AIN and an optimized circuit layout combine to produce superb temperature uniformity across the heater surface.

BENEFITS OF ALUMINUM NITRIDE (AIN)

Advanced ceramics are synthetic, inorganic compounds of exceptional purity. Ceramic compounds include alumina (Al₂O₃), silicon nitride (Si₃N₄) and AIN.

AIN is an excellent choice for a ceramic heater platform as it allows for a homogeneous assembly for atmospheric or vacuum applications. The material also provides the durable heater construction and thermal transfer necessary for high temperature, fast cycling and long heater life. Additional features and benefits received by using AIN construction include:

High thermal conductivity:

Exhibiting thermal conductivity similar to aluminum provides rapid heat dissipation, enables the heater to be constructed with a high watt density and gives it the ability to thermally ramp at a rate of 150°C (270°F) per second.

Clean, non-contaminating material:

Using a carefully controlled microstructure, high temperature sintering produces a heater that is very hard (1100 Kg/mm²) and dense (> 99% theoretical density) with virtually no porosity. AIN is an ideal choice for applications requiring a "clean" heater.

Moisture resistance:

AIN is impervious to moisture unlike many hygroscopic dielectric materials used in conventional heater construction.

High dielectric strength and high insulation resistance:

AIN is an electrical insulator that features very low leakage current (< 10µA @ 500VAC), a highly preferred characteristic for many applications.

The following tables illustrate AIN's unmatched capability due to its high thermal conductivity and low thermal expansion coefficient.

able 1	MATERIAL PROPERTIES AT 25°C (77°F).				
Material	Thermal conductivity (W/K·m)	Thermal expansion coefficient (x10 ⁻⁶ /°C)	Heat capacity (J/g·K)	Density (g/cm³)	
AIN	150	4.5	0.78	3.26	
Al ₂ O ₃	30	7.2	0.88	3.96	
Si ₃ N ₄	40	3.2	0.71	3.25	
Al	180	23.6	0.90	2.70	
304 SS	16	17.2	0.50	8.00	

Table 2	ble 2 ULTRAMIC Thermal and Physical Properties					
Thermal Properties		Physical Properties				
Temperature Coefficient of Resistance (TCR)	1.5 x 10 ⁻³ /°C	Hardness	1050 Hv@500g			
Surface Temperature	600°C (1112°F)	Flexural Strength	>250 MPa			
Terminal Temperature	400°C (752°F)*	• • • • • • • • • • • • • • • • • • • •				

^{* 600°}C (1112°F) extended capability offering available.



Semiconductor Equipment Application

Eutectic die bonding equipment is used in the attachment of lead wires to the die before packaging of the integrated circuit (IC). Optimal bonding is achieved by ramping the solder and lead temperature through the eutectic state. Watlow's ULTRAMIC heater is ideal for this application because a temperature ramp of up to 150°C (270°F) per second can be achieved while also achieving a fast cool down in preparation for processing the next device.

Benefits of using ULTRAMIC heaters in semiconductor applications include:

- Vacuum holes and grooves
- Surface flatness of 0.05 mm (0.002 in.)
- Surface finish <1.5 μm (64 μ-in.)


Maximum and minimum power densities can vary with voltage, surface area and application parameters. Contact factory to determine optimum voltage and power for your application.

ULTRA-FAST RAMP RATES


W ith the ongoing push for equipment productivity, improving heat/cool cycle times is one way to optimize system performance. The high thermal conductivity of AIN allows the ULTRAMIC heater to heat and cool quickly, and to be constructed

with extremely high watt densities of up to 1000 W/in². These high watt densities enable ramp rates as high as 150°C (270°F) per second, resulting in higher productivity in applications such as semiconductor chip testing and eutectic die bonding.

TRADITIONAL HEATER SOLUTION

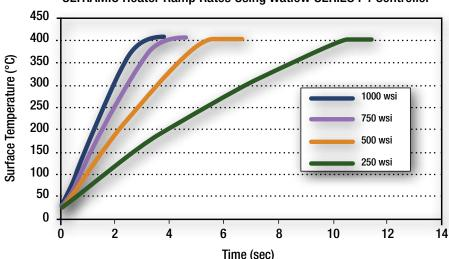


ULTRAMIC ADVANCED CERAMIC HEATER SOLUTION



These models
depict how
an ULTRAMIC
heater could
replace
traditional
heaters,
resulting in a
smaller, higher
performance,
and more easily
integrated
system solution.

ULTRAMIC Heater Ramp Rates Using Watlow SERIES F4 Controller



ULTRAMIC temperature ramp rate as a function of watt density. Test completed using Watlow's SERIES F4 temperature controller.

LOW LEAKAGE CURRENT

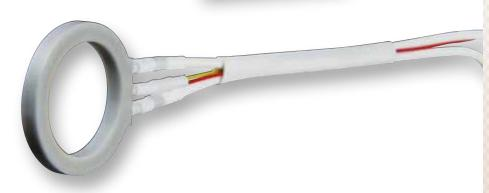
or many applications, such as medical devices, extremely low leakage current is critical for patient safety or system performance. To meet agency regulations, many device manufacturers resort to using step down isolation transformers and low voltage power supplies to enable the use of traditional heating technologies. These transformers add size, weight and cost to the system. In many cases, an ULTRAMIC heater can eliminate the need for these transformers by providing the required electrical performance, even at standard line voltages, in a small, clean package.

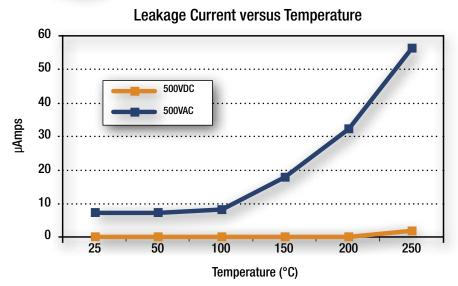
SUPERIOR ELECTRICAL **PERFORMANCE**

Low leakage current; <10 µA at 100°C

UL® AND CE AGENCY COMPLIANCE

- Designed to meet global safety standards
- RoHS compliant





Medical Application

High flow respiratory therapy equipment adds warmth and moisture to breathing gases through the nasal cannula of patients. This equipment must provide the perfect mix of temperature, humidity and oxygen without discomfort to the patient. The ULTRAMIC heater is able to deliver the heat needed to generate proper humidity and temperature to maximize patient comfort. Because the equipment needs to be portable, the small size and light weight ULTRAMIC heater is a great fit. The extremely low leakage current and integrated thermocouple of the heater ensures safety for the patient and operator.

Benefits of using the **ULTRAMIC** heaters in medical applications include:

- Low leakage current of <1 µA at 120V
- Integrated thermocouple
- Small size and light weight

Analytical Instrumentation Application

Mass spectrometers are used to determine the presence of trace chemicals in industrial, environmental and clinical applications. With detection capabilities into the part-per-trillion levels, cleanliness is of paramount concern. For use with ion sources, the chemical compatibility, low porosity and fine surface finish make the ULTRAMIC heater an excellent choice where contamination of the sample is of concern.

Benefits of using ULTRAMIC heaters in analytical applications include:

- Process temperatures up to 600°C (1112°F)
- Chemical compatibility
- High dielectric strength
- Easy system integration

PRODUCT DESIGN CAPABILITY

APPLICATION MINIATURIZATION

Miniaturization, or reducing the size of products and components, is an ongoing effort in virtually all industries. Parallel with reducing size is the need for increased precision and reduced system cost. With sizes as small as 8 mm (0.31 in.) and green state CNC machining capability, ULTRAMIC heaters help meet these needs and can often replace multiple components in a system.

INTEGRATED THERMOCOUPLE

Watlow's ULTRAMIC heater with integrated Type K thermocouple provides a convenient way of controlling temperature with a high watt density heater without going through the trouble of installing a separate temperature sensor. The benefits of using an integrated sensor include:

- Ensures reliability of heater/sensor interface with the bonded assembly process
- Improves accuracy with optimized temperature sensing
- Provides high response rate in ramping applications

In addition to, or in place of the standard bonded thermocouple, a drilled hole or slot can be provided for installing an externally mounted sensor.

LEAD WIRE AND TERMINATIONS

Various lead wire and termination options are available to meet specific application needs. Some of these options include:

- Power terminals exit locations extended from the side/edge or from the face of the heater
- Teflon® insulated silver-plated copper lead extension
- Lead extension length standard length 305 mm (12 in.)
- Ceramic beads

MOUNTING GUIDELINES

This product can be mounted within a system in numerous ways. The mounting guidelines depend on the temperature in the application. Below are general rules for mounting and detailed mounting guide can be found at www.watlow.com/ultramic:

- Temperature <200°C (392°F): bond with high-temperature epoxy adhesive
- Temperature >200°C (392°F): screw hole can be provided (recommend insulation buffer such as mica spacer)
- Clamp using single or multiplepoint fasteners



WATLOW'S SERVICE AND SUPPORT

DELIVERY

A development engineer can quickly and easily acquire a standard heater to determine its suitability in an application. These standard heaters are available for shipment in one to three business days. Custom configurations are routinely manufactured to meet specific application requirements. Delivery of these orders is dependent on the complexity of the design.

RAPID PROTOTYPING

If our standard units do not meet your application needs, Watlow can rapidly accommodate more complex designs that have specific shapes and features such as holes and vacuum grooves.

OPTIMIZED PERFORMANCE

Using a finite element analysis (FEA) technique, the heater circuit is

optimized and the thermal performance simulated prior to manufacturing. With FEA, custom prototypes can be delivered in weeks rather than months.



For a current list of the standard product offering visit www.watlow.com/ultramic

CONFIGURATIONS AND DIMENSIONS

Maxii	mum Area 4032 mm² (6.2	25 in²)	
Length	Width	Thickness	Aspect Ratio
Min: 10 mm (0.393 in.) Max: 63.5 mm (2.5 in.)		Min: 2.5 mm (0.098 in.) Max: 5 mm (0.196 in.)	1
Max: 100 mm (3.94 in.)	Min: 8 mm (0.315 in.)	Min: 2.5 mm (0.098 in.) Max: 5 mm (0.196 in.)	<10
Inside Diameter I.D.	Outside Diameter O.D.	Thickness	Ring Wall Thicknes
Min: 0	Max: O.D. 77.5 mm (3.05 in.)	Min: 2.5 mm (0.098 in.) Max: 5 mm (0.196 in.)	Min wall thickness: 3 mm (0.118 in.)
	Machined Features		
raight Groove Custom Fea	Hole Size Round Diameter		
	Min: 1 mm (0.039 in.)		
	Electrical Properties		
	Voltage		
	12 to 480V	•	
	Length Min: 10 mr Max: 63.5 Max: 100 mm (3.94 in.) Inside Diameter I.D. Min: 0 raight Groove Custom Fea	Length Min: 10 mm (0.393 in.) Max: 63.5 mm (2.5 in.) Max: 100 mm (3.94 in.) Min: 8 mm (0.315 in.) Inside Diameter I.D. Min: 0 Max: 0.D. 77.5 mm (3.05 in.) Machined Features raight Groove Custom Feature Depth: 0.5 mm min. (0.019 in.) dth: 1 to 2 mm (0.039 to 0.078 in.) Electrical Properties Voltage	Min: 10 mm (0.393 in.)



Find out more about Watlow and how we can provide thermal solutions for your company:

Phone: 1-800-WATLOW2 (1-800-928-5692)

E-mail: inquiry@watlow.com
Web site: www.watlow.com

Watlow Products and Technical Support Delivered Worldwide

North American Technical Support & Sales Offices

North America 1-800-WATLOW2

(1-800-928-5692)

Asian Technical Support & Sales Offices

Australia +61 3 9335 6449
China +86 21 3381 0188
Japan +81 3 3518 6630
Korea +82 2 2628 5770
Malaysia +60 3 8076 8745
Singapore +65 6773 9488
Taiwan +886 7 288 5168

European Technical Support & Sales Offices

France +33 (0) 1 41 32 79 70

Germany +49 (0) 72 53 / 94 00-0

Italy +39 024588841

Spain +34 91 675 12 92

United Kingdom +44 (0) 115 964 0777

Latin American Technical Support & Sales Office

Mexico +52 442 217 6235

Your Authorized Watlow Distributor is:

About Watlow

Watlow designs and manufactures industrial heaters, temperature sensors, controllers and system assemblies – all of the components of a thermal system. Designing and manufacturing the complete thermal system allows Watlow to recommend, develop and deliver the optimum thermal solution for our customers' equipment and process heat requirements.

Watlow manufactures thermal systems for a broad range of industries including: semiconductor processing, photovoltaics, energy processing, diesel emissions, foodservice equipment, medical equipment and aerospace. Watlow customers receive the highest level of technical engineering combined with exceptional customer service.

Since 1922, Watlow has grown in product capability, market experience and global reach. We hold more than 200 patents and employ 2,000 employees working in 12 manufacturing facilities in the United States, Mexico, Europe and Asia. We also have sales offices in 15 countries around the world. Our company has grown at an exponential rate, but our commitment remains the same – to provide our customers with superior products and services for their individual needs.

Watlow Trademarks

The following are registered trademarks of Watlow Electric Manufacturing Company:

Watlow® ULTRAMIC®

Trademarks

UL® is a registered trademark of Underwriter's Laboratories, Inc.

Teflon® is a registered trademark of E.I. du Pont de Nemours & Company.